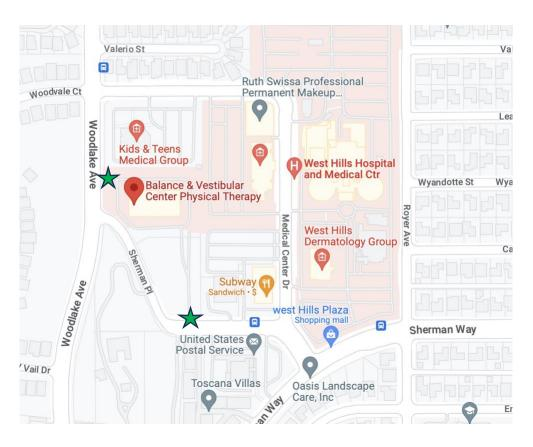


Directions to Balance and Vestibular Center Physical Therapy Address: 7320 Woodlake Ave, Suite 200, West Hills, CA 91307 Phone: 818-381-5959

There are TWO main entrances to the medical building: Sherman Place & Woodlake Ave (see green stars)





Coming from Sherman Place:

From Medical Center Drive, turn left (before the Subway) onto Sherman Place.



From Sherman Place, turn right and continue up ramp. Underground parking is also available to the right of the ramp.






Turn right at top of ramp and park in front of main entrance.





Coming from Woodlake Ave:

From Woodlake Ave, turn and park in front of main entrance.





How to Enter Building and Find Office:

Enter the main entrance and take elevators up to LEVEL 2.





Take a left from the elevator and follow the signs to suite 200 (the 3rd door on the right down the long hallway)

